

Complete selector switch, Easy Harmony XA2, plastic, black, 22mm, long handle, 2 positions, stay put, 1NO

XA2EJ21

Main

Range of product	Easy Harmony XA2
product or component type	Complete selector switch
Device short name	XA2
Bezel material	Plastic
Mounting diameter	22.5 mm

Complementary

Complementary					
Sale per indivisible quantity	1				
Fixing center	>= 30 x 40 mm (panel) - thickness: 15 mm				
Fixing mode	Fixing nut: 22.4 N.m				
Shape of signaling unit head	Round				
Type of operator	stay put				
Operator profile	Black long handle				
Operator position information	2 positions 90°				
Contacts type and composition	1 NO				
Contact operation	Slow-break				
Mechanical durability	300000 cycles				
Connections - terminals	, clamping capacity: <= 2 x 1.5 mm² , clamping capacity: <= 1 x 2.5 mm² , clamping capacity: >= 1 x 0.5 mm² Faston terminals, connection size: 6.3 mm				
Tightening torque	0.8 N.m				
Short-circuit protection	10 A fuse type gL conforming to IEC 60269-1				
[Ith] conventional free air thermal current	10 A (screw-clamp terminals)				
[Ui] rated insulation voltage	600 V conforming to IEC 60947-1				
[Uimp] rated impulse withstand voltage	6 kV conforming to IEC 60947-1				
[le] rated operational current	3 A at 240 V, AC-15, A600 0.27 A at 250 V, DC-13, Q600				
Electrical durability	500000 cycles, AC-15, 3 A at 230 V, operating rate <60 cyc/mn, load factor: 0.5 conforming to IEC 60947-5-4 500000 cycles, DC-13, 0.2 A at 110 V, operating rate <60 cyc/mn, load factor: 0.5 conforming to IEC 60947-5-4				
Electrical reliability	Λ < 10exp(-8) at 24 V				
Width	30 mm				

Height	48.5 mm
Depth	68.2 mm
net weight	0.041 kg
Type of operator	Stay put
Operator profile	Long handle
Head type	Standard
Cap/operator or lens colour	Black

Environment

protective treatment	TC
Ambient air temperature for storage	-4070 °C
Ambient air temperature for operation	-2555 °C
Overvoltage category	Class I conforming to IEC 536
IP degree of protection	IP65 conforming to IEC 60529
IK degree of protection	IK06 conforming to IEC 60529
Standards	IEC 60947-5-1 GB 14048.5 IEC 60947-1 GB 14048.1
Product certifications	CE CCC
Vibration resistance	10 gn (f= 40500 Hz) conforming to IEC 60068-2-6
Shock resistance	120 gn (duration = 11 ms) for half sine wave acceleration conforming to IEC 60068-2-27

Packing Units

Unit Type of Package 1	PCE
Number of Units in Package 1	1
Package 1 Height	3.0 cm
Package 1 Width	5.0 cm
Package 1 Length	7.0 cm
Package 1 Weight	55.0 g
Unit Type of Package 2	S02
Number of Units in Package 2	100
Package 2 Height	15.0 cm
Package 2 Width	30.0 cm
Package 2 Length	40.0 cm
Package 2 Weight	5.55 kg
Unit Type of Package 3	PAL
Number of Units in Package 3	2000
Package 3 Height	60.0 cm
Package 3 Width	80.0 cm
Package 3 Length	90.0 cm

Package 3 Weight

110.2 kg

Sustainability

Green PremiumTM label is Schneider Electric's commitment to delivering products with best-inclass environmental performance. Green Premium promises compliance with the latest regulations, transparency on environmental impacts, as well as circular and low-CO₂ products.

Guide to assessing product sustainability is a white paper that clarifies global eco-label standards and how to interpret environmental declarations.

Learn more about Green Premium >

Guide to assess a product's sustainability >

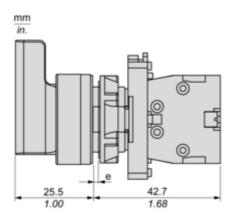
Well-being performance

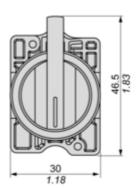
Reach Free Of Svhc	
Mercury Free	
Rohs Exemption Information	Yes
Reach Regulation	REACh Declaration
Eu Rohs Directive	Pro-active compliance (Product out of EU RoHS legal scope) EU RoHS Declaration
China Rohs Regulation	China RoHS declaration
Weee	The product must be disposed on European Union markets following specific waste collection and never end up in rubbish bins

XA2EJ21

Dimensions Drawings

Dimensions





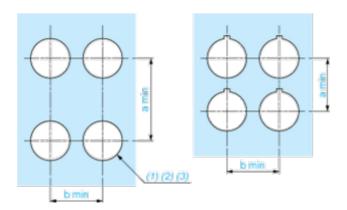
(e) Clamping thickness: 1 to 6 mm / 0.04 to 0.24 in.

XA2EJ21

Mounting and Clearance

Panel Cut-out for Pushbuttons, Switches and Pilot Lights (Finished Holes, Ready for Installation)

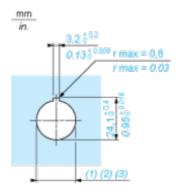
Connection by Screw Clamp Terminals



- (1) Diameter on finished panel or support
- (2) For selector switches and Emergency stop buttons, use of an anti-rotation plate type ZB5AZ902 is recommended.
- (3) Ø22.5 mm recommended (Ø22.3 $_0^{+0.4}$) / Ø0.89 in. recommended (Ø0.88 in. $_0^{+0.016}$)

0				
Connections	a in mm	a in in.	b in mm	b in in.
By screw clamp terminals connector	40	1.57	30	1.18
By Faston connectors	45	1.77	32	1.26

Detail of Lug Recess



- (1) Diameter on finished panel or support
- (2) For selector switches and Emergency stop buttons, use of an anti-rotation plate type ZB5AZ902 is recommended.
- (3) Ø22.5 mm recommended (Ø22.3 $_0^{+0.4}$) / Ø0.89 in. recommended (Ø0.88 in. $_0^{+0.016}$)